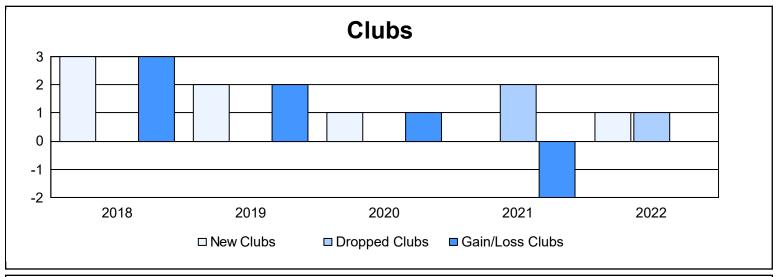
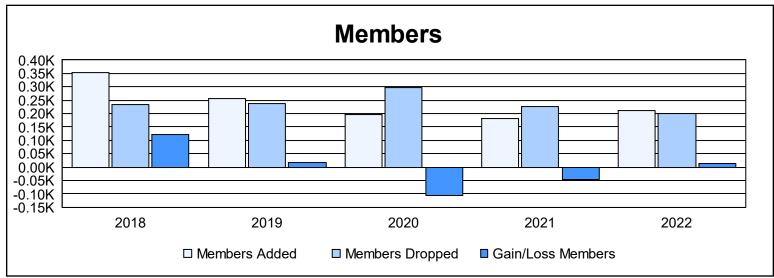
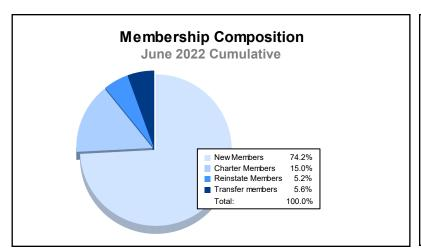
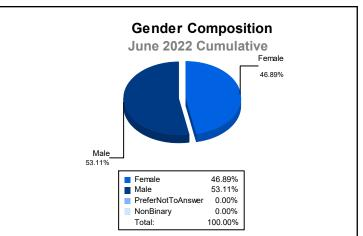
District 410 W As of June 2022 Cumulative

Year	New Clubs	Dropped Clubs	Gain/ Loss Clubs	New Members	Charter Members	Reinstate Members	Transfer Members	Total Member Added	Total Members Dropped	Gain/ Loss Members
2017-2018	3	0	3	222	111	7	13	353	232	121
2018-2019	2	0	2	182	61	5	8	256	238	18
2019-2020	1	0	1	144	32	8	11	195	299	-104
2020-2021	0	2	-2	152	5	10	13	180	227	-47
2021-2022	1	1	0	158	32	11	12	213	199	14
Average	1	1	1	172	48	8	11	239	239	0









MBR0065 Page 2 of 2 4/10/2023 8:13:41AM